#ArncliffeMatters

Arncliffe Public School Newsletter

Term 1 | Week 9 | 2025

Assembly Awards

K Blue - Anasol RA, Gravson L K Red - Adam K, Nomuu BU K Green - Lachlan B, Dakota E 1/2 Blue - Lui G, Serene C 1/2 Green - Ivanka Z, Henry OR 1/2 Orange - Adelyn B, Tushig C, Undrakh B 1/2 Red - Imuun GE, Layla M, Jack S 1/2 Purple - Zach A, Owen W, Kaia R 3/4 Blue - Julieta P, Billy B, Chloe C, Mila I 3/4 Green - Imani W, Sodoo BE, Teo MT, Kawthar Z 3/4 Orange - Chester L, Asher VC, Zacharaiah F 3/4 Red - Sisi NE, Steve D, Alejandra PO 5/6 Blue - Nandin OB, Ali B, Elise B, Arthur BA 5/6 Green - Jacob H, Emma S, Willow M, William S 5/6 Orange - Amanda H, Ali A, Alisha H, Amir M 5/6 Purple - Uchka P, Aleya T, Ermuun G 5/6 Red- Christian K, George T, Zeinab M, Jordan C

Silver Awards

Narangoo M, Helena SMT, Zoey D, Alyssa S, Bianca M, Batjin M, Maryam EN, Nandin O, Tenkhluun M, Margad N, Fatima H

Gold Awards

Alyssa S

Specialist Teacher Awards

DRAMA: Matilda H, Noah A, Yulia Z, Bebe B, Zoe D, Hayder B, Kaia R, Gabriel L, Tilda S, Nayhan S, Winnie X, Asher VC, Iskra W, Archie B, Leo S **ARABIC:** Isaac T, Mahdi S, Maryan EN, Yara Y

RFF:

EAL/D: Imuun GE, Anasol A, Benardo CS, Sisi GNE, Khuslen M, Nandin O MUSIC:

Dates for your diary:

March

 28^{TH} last day to apply for Year 6-7 High School 2026

April

1st - SRC Mufti day and Lollie guessing competition

1st - 2pm Parent workshop on Student Behaviour Systems in the staffroom

10th - Easter Hat Parade

11th - Last day of Term 1 for students

30th April - Wednesday - First day of Term 2 for students

May

27th - Tuesday - School Photo Day

28th - Year 6 T-Shirts

Notes issued

3-6 PSSA - Boys & Girls Soccer, Oz Tag,Basketball3-6 Inline - Term 2 Due Tuesday 29/04/25

Assembly Week 10 - 4th April

Parents and Carers are welcome to attend.

K-6 1:00pm Host: Prefects



168 Princes Hwy, Arncliffe 2205 | Ph: (02) 9567 5060 Email: <u>arncliffe-p.school@det.nsw.edu.</u>au <u>www.arncliffe-p.schools.nsw.gov.au</u>



Prefect Leadership Day 2025

On Tuesday the 25th March, the School Leaders attended The National Young Leaders Day conference at the International Convention Centre. It was a fun filled day full of motivational speakers and lots of dancing. The students thoroughly enjoyed their time and loved meeting and taking photos with the greatest Australian swimmer and most decorated Olympian Emma McKeon and upcoming live action Moana Disney Princess Catherine Laga'aia.
















Pedestrian gate Avenal St

We are happy to report that the pedestrian gate at the Avenal St entrance has been fixed. Students are to stop using the driveway gate. Thank you for your patience.

Parking and drop off zones



To ensure the safety of all students and smooth traffic flow, parents must obey all parking signs around the school. Parking in 'NO PARKING ZONES' and leaving your vehicle to walk students into the school grounds is NOT permitted.

Princes Hwy Crossing at lights

It has been brought to our attention that a small group of students are crossing the Princes Hwy dangerously. If your child/children need to cross the Princes Hwy, can you please ensure they either use the bridge and always cross at the traffic lights for their safety.

From the Office

School supervision



The playground is only supervised from 8.30am and the pedestrian gate is locked until that time. Access into the school via the driveway is for school staff only.

Leaving your child before 8.30am means they are unsupervised, and you are placing them in a vulnerable position. This is not acceptable to the school.

We have a Before and After School Care provider, TASK, that operates a before-school program starting from 7.00am **right here at our school**.

You can find details on this program on our website at: <u>https://arncliffe-p.schools.nsw.gov.au/about-our-</u> <u>school/before-and-after-school-care.html</u>

Or please contact TASK to find out more:

- TASK contact number: 1300 827 500
- TASK email: enrol@task-kids.com.au

Lost property





If you've lost any items from car keys, wallets to reading glasses, please visit the school office to check our lost property.

Respectful communication reminder

The school office is here to help and support you. You are welcome to phone the school, but in many cases, especially when dealing with sensitive information, you may be prompted by staff to send an email to ensure clear and confidential communication. Please treat all our staff with respect and kindness.

SRC News




Dear Parents / Carers,

It's time to dig out the feathers, chicks, glitter, glue and hats for our annual Easter Hat Parade!!!

The Easter Hat Parade will take place at school at 9:30am on Thursday 10th April.

Every child K-6 is welcome to make a hat to parade.

Please help your child to make an Easter Hat at home that they can wear in the parade. You can send the hats in to school from <u>Monday 7th April</u>.











LOLLY GUESSING COMPETITION

808

8.0

Dress: Come to school in mufti clothes and enclosed shoes.



Cost: Gold coin donation

TUESDAY 1ST APRIL, 2025 WEEK 10, TERM 1

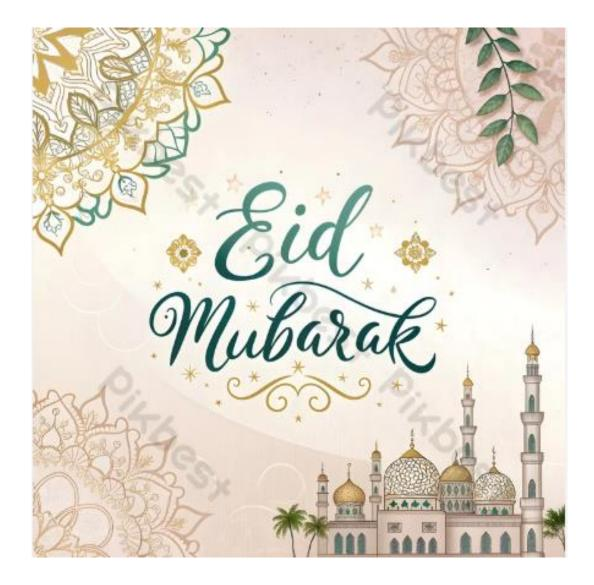


Lolly guessing competition (with a twist) will be held at lunch outside the staffroom.



\$1.00 = 1 guess \$2.00 = 3 guesses \$5.00 = 7 guesses

For families celebrating EID



As the joyous occasion of EID arrives, we extend our heartfelt wishes to all who are celebrating.

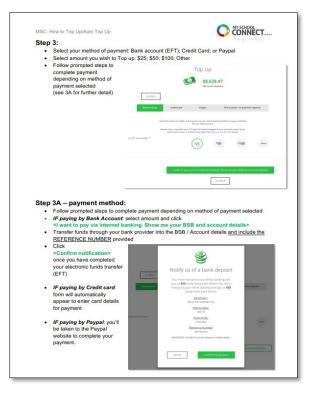
May this special day bring you happiness, peace and prosperity.



Canteen news

Please ensure online lunch orders for Fridays are placed before 8am. Orders can be placed at the counter until 9am.

MSC: How to Top Up/Auto Top Up	Ture MSC: How to Top Up/Auto Top Up
LON TO Provide and	AUTO TOP UP
HOW TO TOP UP AND AUTO TOP UP	Step 5:
TOP UP AND AUTO TOP UP	There is another option to use 'Auto top up'
	 This option will automatically top up your account when the account reaches a minimu limit (which you set)
Step 1: • Open up the My School Connect webpage https://myschoolconnect.com.au/ and login i	To patients this patien slick divide ten unb
 Once logged in, click <top and="" financial="" history="" up=""></top> 	6 7 20 * https://taging.republicatione.actions.php?mailer.account/invest
G to the Auge production automation and the set	
CONTRACT OF ANY	
	My School Funds
Connect Dashboard	N DEVISE MAKES
	de last. Tre Ly Ant Tre Ly Withdraw
•••••••	Date Added Decopion Annual (Add)
	The direct law as present
	0.0
Order Stratevice Veg Stateminis Top (by & Francisk Stratevice) Accessed Inferensation StateBiolatevice Strategic cent Wards and advanced and the Stratevice Stratevi	Now Show Pares R0, Pareship Constitu- tor Now
makets 5 marging generates	
0 0	Step 6:
Allow Shigh Types Hig ProceWhy Constitu	Select your Auto Top Up payment method: Credit card; or Paypal
	Provide payment details as required for the payment method selected
Step 2:	Set your account limits:
Step 2: • Click <top up=""></top>	Minimum balance (at which Auto Top Up Method
Click <top up=""> Ottom Ottom Ottom Ott</top>	Minimum balance (at which point the account will auto top up); and Auto Top Up Methods
Click <top up=""> Commerce Commer</top>	Minimum balance (at which Auto Trop Up Method point the account will auto to up), and Auto top up), and Auto top up amount (the
	Minimum balance (at which Auto Top Up Method point the account will auto top up), and Auto top up), and Auto top up amount (the payment you wish to make for each Auto top up)
	Minimum balance (at which Auto Too Up Method point the account will auto too up), and Auto too up amount (the payment you wish to make
Click <top up=""> Commerce Commer</top>	Minimum balance (at which Auto Top Up Method point the account will auto top up), and Auto top up), and Auto top up amount (the payment you wish to make for each Auto top up)
	Minimum balance (at which point the account will auto top up), and Auto top up), and Auto top up) amount (the payment you wish to make for each Auto top up) Click <save> Mote: you can return to this page to update/change your Auto Top Up</save>
Click <top up=""> Contractor Contractor</top>	More you can return to this page to
Click <top up=""> Contractor Contrentor Contractor Contractor Contractor Contractor</top>	Auto top up and account will audu to top up); and Auto top up anount (the payment you wish to make for each Auto top up) Click <save> Note: you can return to this page to update(change your Auto Top Up settings at any time.</save>
	O Minimum balance (at which point the account will auto point the account will auto to pup); and O Auto top up) amount (the payment you wish to make for each Auto top up) O Cick <save> Note: you can return to this page to update/change your Auto Top Up</save>
	Auto top up): and Auto top up): and Auto top up): and Auto top up amount (the payment you wish to make for each Auto top up) Citek -Save> Note: you can return to this page to pastic/change your Auto Top Up settings at any time. Sattings



P & C News

PARENT TAN WORKSHOPS TUESDAY 1st April. 2 PM Location: Staffroom

Join Ms. Ladd and Mrs. Bernard as they share our school's

Student Behaviour Policy & Practices

This is a great chance to connect with staff, gain insights, and support your child's success.

Topics Covered:

Positive Behaviours for Learning (PBL): Encouraging lifelong learning and growth.

Merit Awards: Recognizing and celebrating student achievements.

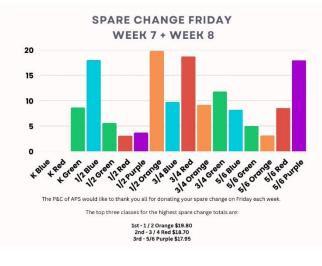
Negative Behaviour Systems & Behaviour Cards: Addressing challenges with care and clarity.

In-Class Behaviour Systems: Learn how we foster a positive learning environment.

School Values: Discover the core

Suspension Procedures: Understanding





Page 10

Art After School Terms 2 & 3



Our incredibly popular Art After School program will return for terms 2 and 3. This year we will be offering the program on Mondays and Wednesdays. This program is run by parents as part of the P&C. Classes include painting, drawing, sculpture and art history.

- Starting term 2, weeks 2 to 9, term 3 weeks 2 to 9
- Years 1 to 6
- Mondays 3:15-5pm or Wednesdays 3:15-5pm
- \$164 per term or \$300 for both terms
- Email: artafterschoolaps@gmail.com

To enrol, simply email us: artafterschoolaps@gmail.com and we will send you the enrolment form to complete.

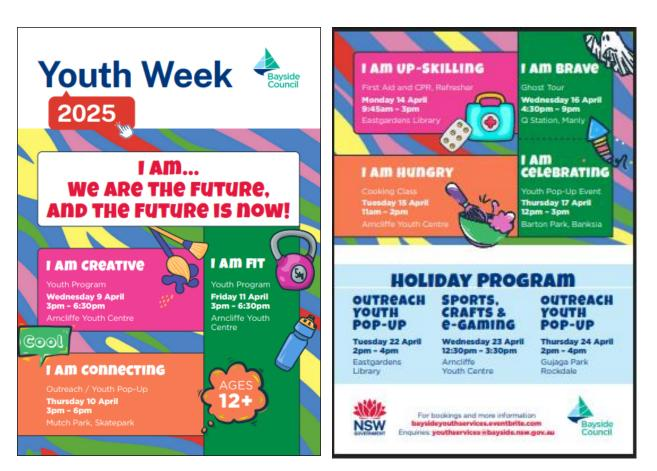


Provide your child with the nutrition they need to grow and develop.



Foods to eat every day include: Vegetables, fruits, dairy (and dairy alternatives), wholegrain breads and cereals, and meat (and other sources of protein).









SSM GROUP

SCARBOROUGHSPORTS.COM.AU/CAMPS/

Page 12

END BLANK PAGE